

2012-13 School Quality Snapshot **Maple Elementary**

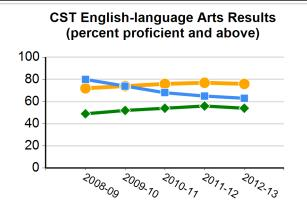
Conejo Valley Unified

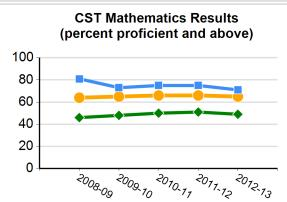
3501 Kimber Dr., Newbury Park, CA 91320

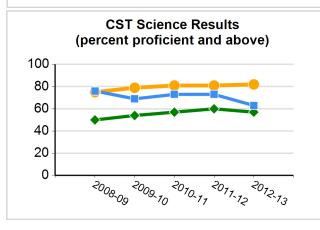
Grades Offered: K-5 Enrollment: 332 Charter: No

Title I Funded: No

CDS Code: 56-73759-6055909







California's Academic Performance Index (API)		
2013 Growth API	859	
Growth from Prior to Current Year	4	
Met Schoolwide Growth Target	Yes	
All Student Groups Met Target	No	
2012 Base API State Rank	7	
2012 Base API Similar Schools Rank	3	
API Subgroup Performance - 2013 AF	I Growth	

API Subgroup Performance - 201	13 API Growth
--------------------------------	---------------

	Met Target	Growth
African American or Black		
American Indian or Alaska Native		
Asian		
Filipino		
Hispanic or Latino	Yes	7
Native Hawaiian or Pacific Islander		
White	Yes	12
Two or More Races		
English Learners	No	-2
Socioeconomically Disadvantaged	Yes	21
Students with Disabilities		
Green = Student group met target		

Red = Student group did not meet target

Blue = Student group is not numerically significant

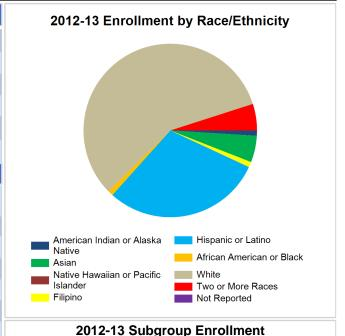
-- = Not enough students to report

CHART LEGEND:

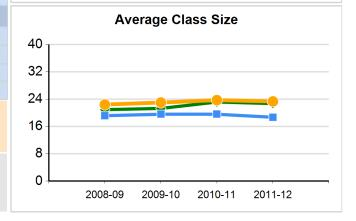


CST: CA Standards Test CDS: County-district-school

School and/or district information will not be displayed when data are not available or when data are representing fewer than 11 students.



English Learners 28% Socioeconomically Disadvantaged 36% Students with Disabilities 14%



SHAPE OF CALIFORNIA

2012-13 School Quality Snapshot

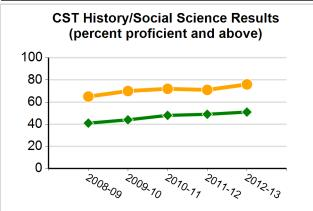
Maple Elementary

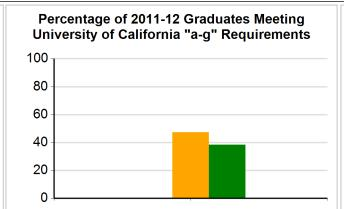
Conejo Valley Unified

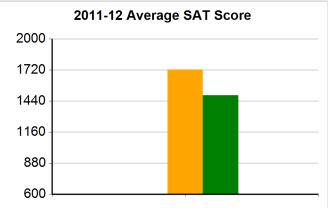
3501 Kimber Dr., Newbury Park, CA 91320

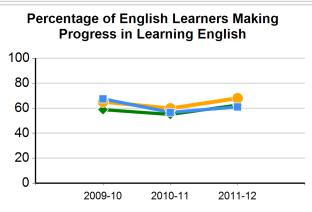
Grades Offered: K-5 Enrollment: 332 Charter: No Title I Funded: No

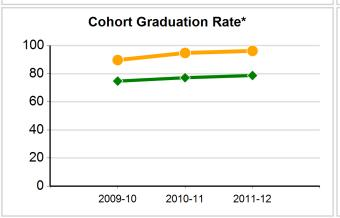
CDS Code: 56-73759-6055909

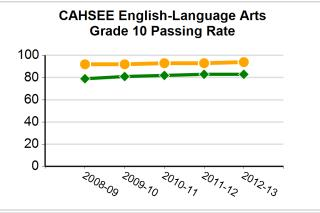


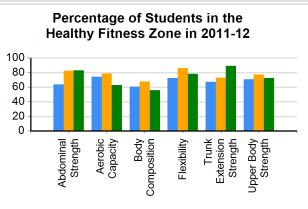





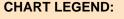










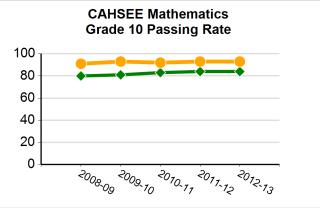




* Only three years of data are available

CAHSEE: CA High School Exit Examination **CST**: CA Standards Test

School and/or district information will not be displayed when data are not available or when data are representing fewer than 11 students.



California Department of Education Report (v2.a) Generated: September 20, 2013 Tom Torlakson
State Superintendent of Public Instruction

Please visit the following Web page for more information: http://www.cde.ca.gov/snapshot/